Micro-USB Connectors "Micro-B Series" CAM-K01 Series

Connectors

FEATURES

- 1. Compatible with Micro-USB standards. (USB2.0)
- 2. Small and more durable than Mini-USB connectors.
- 3. Soldering area to make connectors more reliable.



CAM-K01 Series LIST

Model	Receptacle	Connector Type	
CAM-K01ND4	Normal type		
CAM-K01MN	Midmount Normal type.	ount Normal type.	
CAM-K01RD4	Reverse type.	ТуреВ	
CAM-K01MN	Midmount Reverse type.		

HOW TO ORDER

1. CAM-K01ND4

K01ND4-005-24 0-A C G M A

1 Series No. (K01ND4)

2 No. of contacts (005: 5pins)

3 Housing material (24: PA4T resin)

4 UL grade (0: UL94V-0)

5 Contact plating (A: Gold)

6 Contact plating thickness (C: 0.76µm)

7 Contact style (G: Angle SMT)

8 Coupling side accessories (M: Shield Case)

9 Board side accessories (A: None)

2. CAM-K01MN

K01MN-005-24 0-A C G M A 3 4 5 6 7 8 9

- 1 Series No. (K01MN)
- 2 No. of contacts (005: 5pins)
- 3 Housing material (24: PA4T resin)
- 4 UL grade (0: UL94V-0)
- 5 Contact plating (A: Gold)
- 6 Contact plating thickness (C: 0.76µm)
- 7 Contact style (G: Angle SMT)
- 8 Coupling side accessories (M: Shield Case)
- 9 Board side accessories (A: None)

Any products mentioned in this catalog are subject to any modification in their appearance and others for improvements without prior notification.

The details listed here are not a guarantee of the individual products at the time of ordering. When using the products, you will be asked to check their specifications.

3. CAM-K01RD4

K01RD4-005-24 0-A C E M A 3 4 5 6 7 8 9 2

1 Series No. (K01RD4)

2 No. of contacts (005: 5pins)

3 Housing material (23: PA9T resin, 24: PA4T resin, 25: PA10T resin)

4 UL grade (0 : UL94V-0) 5 Contact plating (A: Gold)

6 Contact plating thickness (C: 0.76µm)

7 Contact style (E: Straigh SMT)

8 Coupling side accessories (M : Shield Case)

9 Board side accessories (A: None)

4. CAM-K01MR

K01MR-005-24 Q-A C E M A 3 4 5 6 7 8 9 2

1 Series No. (K01MR)

2 No. of contacts (005: 5pins)

3 Housing material (24: PA4T resin)

4 UL grade (0 : UL94V-0) 5 Contact plating (A: Gold)

6 Contact plating thickness (C: 0.76µm)

7 Contact style (E: Straigh SMT)

8 Coupling side accessories (M : Shield Case)

9 Board side accessories (A: None)

SPECIFICATIONS

ELECTRICAL CHARACTERISTICS

Rated Voltage	5V AC (rms)	
Rated Current	When power is being applied on the power supply terminal; 1.8A/1 contact (No. 1&5 pin) When power is being applied on the signal terminal; 1A/1 contact (No. 2&3&4 pin)	
Withstanding Voltage	100V AC (rms) 1minute	
Contact Resistance	30mΩ max.	

MECHANICAL CHARACTERISTICS

Life (Matching Cycle)	10,000 times	
Total Insertion Force 35N(3.57kgf) max.		
Total Withdrawal Force	Beginning 8N (0.82kgf) min. After 10,000 times 8~20N (0.82~2.04kgf)	

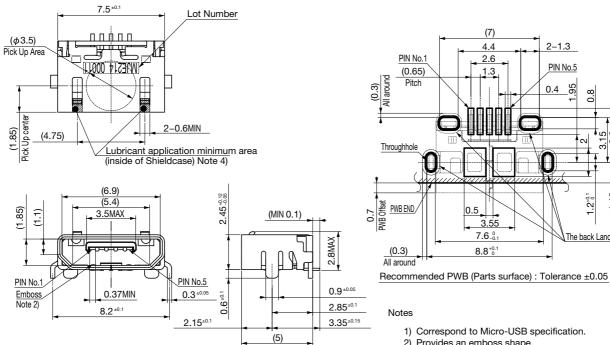
MATERIAL & FINISH

Co	omponent Parts	Material	Finish
CAM-K01 Housing Contact Pin Shield Case	PA4T	Black	
	Contact Pin	Copper alloy	Gold plating
	Shield Case	SUS	Nickel plating

<sup>Any products mentioned in this catalog are subject to any modification in their appearance and others for improvements without prior notification.
The details listed here are not a guarantee of the individual products at the time of ordering. When using the products, you will be asked to check their specifications.</sup>

DIMENSIONS

CAM-K01ND4



- 1) Correspond to Micro-USB specification.
- 2) Provides an emboss shape.
- 3) The product is made for reflow mounting. The soldering area of the dip part is reduced to prevent the solder from going up to the connector.

 4) It applies a fluorinated lubricant to the illustration range.

2-1.3

PIN No.5

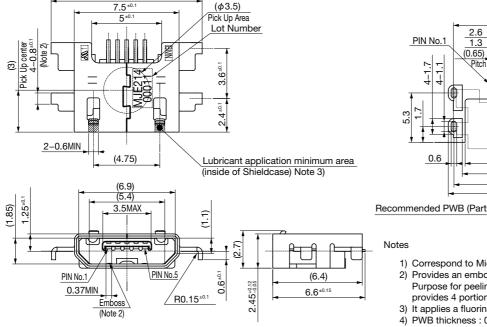
200

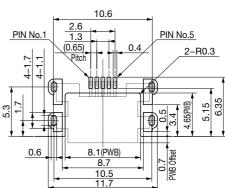
The back Land

0.4

CAM-K01MN

10.8^{±0.1}





Recommended PWB (Parts surface) : Tolerance ±0.05

- 1) Correspond to Micro-USB specification.
- 2) Provides an emboss shape. Purpose for peeling strength up, provides 4 portion of DIP shape.
- 3) It applies a fluorinated lubricant to the illustration range.
- 4) PWB thickness: 0.8mm.

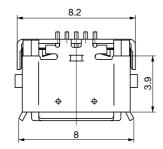
Unit: mm

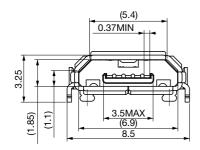
Any products mentioned in this catalog are subject to any modification in their appearance and others for improvements without prior notification.

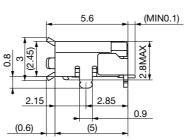
The details listed here are not a guarantee of the individual products at the time of ordering. When using the products, you will be asked to check their specifications.

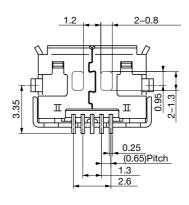
Micro-USB Connectors "Micro-B Series"

CAM-K01RD4







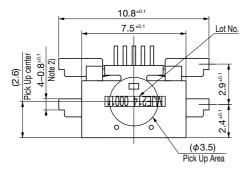


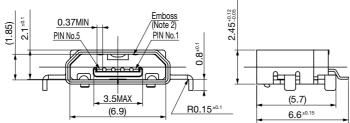
Recommended PWB (Parts surface): Tolerance ±0.05

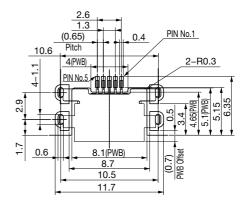
Notes

- Correspond to Micro-USB specification.
 Provides an emboss shape.
- 3) The product is made for reflow mounting. The soldering area of the dip part is reduced to prevent the solder from going up to the connector.
- 4) It applies a fluorinated lubricant to the illustration range.

CAM-K01MR







Recommended PWB (Parts surface) : Tolerance ± 0.05

Notes

- 1) Correspond to Micro-USB specification.
- 2) Provides an emboss shape. Purpose for peeling strength up, provides 4 portion of DIP shape.
- 3) It applies a fluorinated lubricant to the illustration range.
- 4) PWB thickness: 0.8mm.

Unit: mm

Any products mentioned in this catalog are subject to any modification in their appearance and others for improvements without prior notification.
 The details listed here are not a guarantee of the individual products at the time of ordering. When using the products, you will be asked to check their specifications.